# hyundai GV222CBK



#### Description

- HD Hyundai Infracore introduced new gaseous generator electronic engines GV222 C-Series.
- When compared to other engines of equivalent capacity, it displays a higher output, better fuel efficiency, higher safety, and easier maintenance.
- LPG fuel ready and Hydrogen fuel blending capable (Up to 30%)
- Satisfying BlmSch V certification compliance, it is expected to become the key product of HD Hyundai Infracore.



#### Features

#### [High Power & Economy]

- High performance & Low fuel/oil consumption
- 50/60 Hz switchable without Power De-rating
- G3 Class(ISO 8528-5)

#### [High Durability]

- High strength design for main structure parts
- Higher warranty period through sufficient verification

#### [Convenience & Safety]

- Oil maintenance interval: 500hrs without replenishment
- Auto tensioning belt drive system
- Radiator to cover a wide range of usage condition
- Specs for both Natural Gas and Biogas are available
- Safety guard for hazard parts
- Meet REACH & RoHS regulations

#### Power

	50 Hz / 1500 rpm							60 Hz / 1800 rpm										
	Standby			Prime/DCP		Continuous		Standby		Prime/DCP		Continuous						
	kWm	kWe	kVA	kWm	kWe	kVA	kWm	kWe	kVA	kWm	kWe	kVA	kWm	kWe	kVA	kWm	kWe	kVA
Natural Gas	475	429	536	444	400	500	355	316	395	520	456	570	473	412	515	378	322	403
LPG	330	292	365	300	264	330	240	207	259	345	291	364	314	262	328	251	202	253

Generator efficiency (typical) : 94.5%

kWm= kiloWatt mechanical, Gross Power; kWe= kiloWatt electrical = kWm x Generator eff.; kVA= kiloVoltAmpere calculations based on a 0.8 power factor = kWe/0.8



## GV222CBK Generator Gaseous Engine



#### **General Data**

Туре	Natural gas, water cooled, Turbo charged & intercooled				
Bore	128 mm				
Stroke	142 mm				
Displacement	21.9 L				
Cylinders and Arrangement	Cast iron, 12 cylinders, V Type(90°)				
Battery charging alternator	24V x 45A alternator				
Starting voltage	24V				
Fuel System	Woodward Electric Fuel Regulator, Controlled by ECU				
Used fuel	Pipeline Gas(NG), Wellhead Gas, Bio-Gas, Propane				
Lube oil filter type(s)	Full flow, cartridge type				
Lube oil capacity(l)	-				
Flywheel dimensions	Clutch No. 14 M				

#### **Coolpac Data**

Cooling method		Jacket Water and Charge Air Cooled			
Cooling ratio		50% ethylene glycol; 50% water			
Water especity (1)	with radiator	103 liters			
Water capacity (L)	without radiator	53 liters			
Fan power (kWm)		21 kW(50Hz), 37 kW(60Hz)			
Cooling system air flow(m³/s)		21.1(50Hz), 25.2(60Hz)			

### **Fuel Consumption**

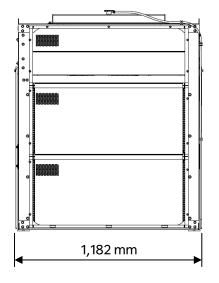
#### Fuel Consumption 1500 rpm (50Hz) Fuel Consumption 1800 rpm (60Hz) % kWm BHP kg/hr % kWm BHP kg/hr Standby Power Standby Power 100 475.0 637.0 100.0 100 520.0 697.3 110.4 Prime Power Prime Power 100 444.0 595.4 90.2 100 473.0 634.3 100.4 75 333.0 446.6 69.1 75 354.8 475.8 79.0 297.7 50 222.0 49.3 50 236.5 317.2 56.6 25 148.9 30.8 111.0 25 118.3 158.6 35.4 **Continuous** Power **Continuous** Power 100 355.0 476.1 81.8 100 378.0 506.9 84.1

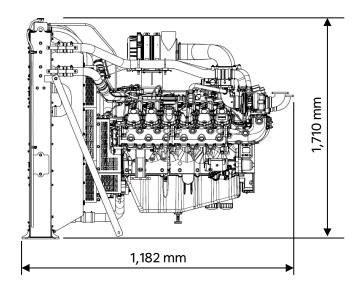
### HD HYUNDAI INFRACORE

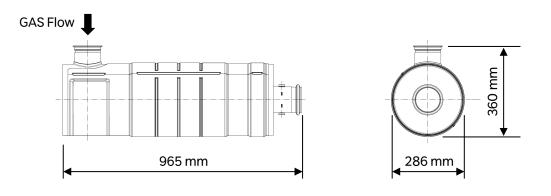
### GV222CBK Generator Gaseous Engine



#### Dimensions







#### Weights and Dimensions

ltem	Length mm	Width mm	Height mm	Weight (dry) kg
Engine	1,962	1,182	1,710	1,560
Genset (G-Pack)	2,427	1,640	1,969	1,982
Aftertreatment System	965	286	360	24 (x 2)



### GV222CBK Generator Gaseous Engine



### **Power Rating Guide**

The power ratings of Emergency Standby and Prime are in accordance with ISO 8528. Fuel Stop power in accordance with ISO 3046. Electric power (kWe) must be considered cooling fan loss, alternator efficiency, altitude derating and ambient temperature.

ESP(STANDBY POWER) is applicable for supplying emergency power for the duration of the utility power outage. No overload capability is available for this rating. A standby rated engine should be sized for a maximum of an 80% average load factor and 200 hours of operation per year. This includes less than 25 hours per year at the Standby Power rating.

PRP(PRIME POWER) is available for an unlimited number of hours per year in variable load application. Variable load should not exceed a 80% average of the Prime Power rating during any operating period of 24 hours. The Total operating time at 100% Prime Power shall not exceed 500 hours per year. A 10% overload capability is available for a period of 1 hour within a 12 hours period of operation. Total operating time at the 10% overload power shall not exceed 25 hours per year.

COP(CONTINUOUS POWER) is defined as being the maximum power which the generating set is capable of delivering continuously whilst supplying a constant electrical load when operated for an unlimited number of hours per year under the agreed operating conditions with the maintenance intervals and procedures being carried out as prescribed by the manufacturer.

DCP(DATA CENTRE POWER) is available for variable or continuous electrical loads in a data centre application.

Up to 100 percent load factor is permitted for unlimited time. DCP power definition relies on ISO 8528-1 2018 standard to be followed by generator set manufacturer, and will support Tier I to Tier IV classifications of data centres as per UPTIME institute guidelines. This definition is only back up a reliable utility. Continuous operation at load is available as after approval of Engine manufacturer (HDI).

X Specifications are subject to change without prior notice.

HD Hyundai Infracore Co., Ltd.

[Sales Office] 13F, HD Hyundai Group's Global R&D Center, 477, Bundangsuseo-ro, Bundang-gu, Seongnam-si, Gyeonggi-do, Korea(13553) E-mail : enginesales@hd.com Website : www.hd-hyundaiengine.com



